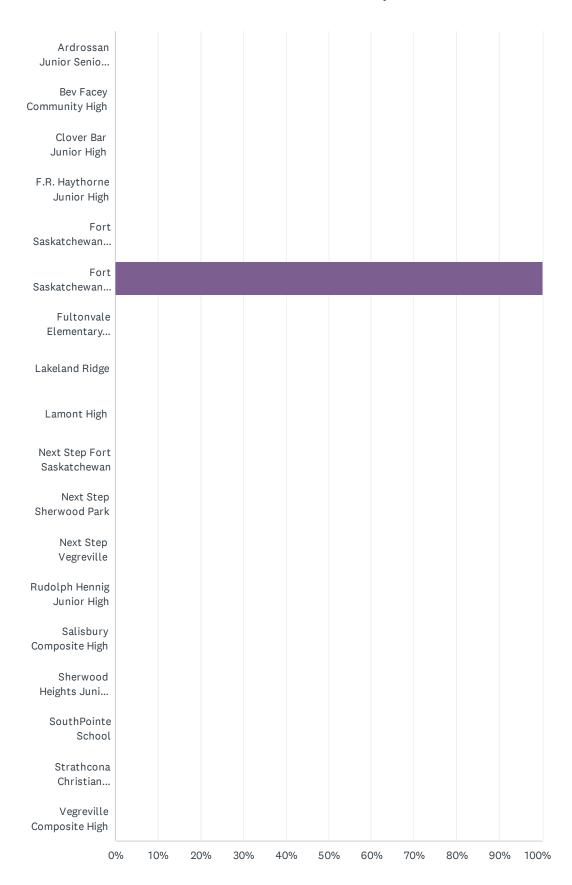
Q1 What school do you currently attend?

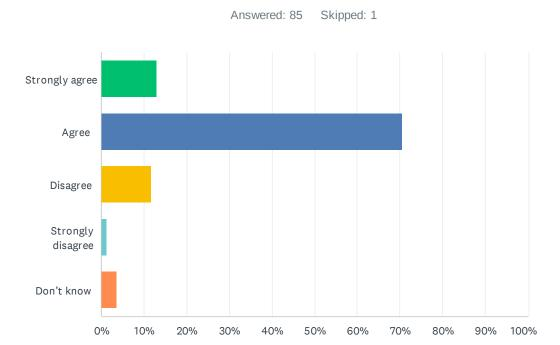
Answered: 86 Skipped: 0



2023-24 EIPS Annual Feedback Survey: For Students

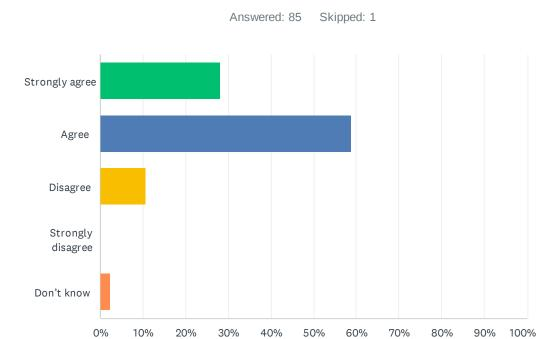
ANSWER CHOICES	RESPONSES	
Ardrossan Junior Senior High	0.00%	0
Bev Facey Community High	0.00%	0
Clover Bar Junior High	0.00%	0
F.R. Haythorne Junior High	0.00%	0
Fort Saskatchewan Christian	0.00%	0
Fort Saskatchewan High	100.00%	86
Fultonvale Elementary Junior High	0.00%	0
Lakeland Ridge	0.00%	0
Lamont High	0.00%	0
Next Step Fort Saskatchewan	0.00%	0
Next Step Sherwood Park	0.00%	0
Next Step Vegreville	0.00%	0
Rudolph Hennig Junior High	0.00%	0
Salisbury Composite High	0.00%	0
Sherwood Heights Junior High	0.00%	0
SouthPointe School	0.00%	0
Strathcona Christian Academy Secondary	0.00%	0
Vegreville Composite High	0.00%	0
TOTAL		86

Q2 At school, my individual learning needs are met.



ANSWER CHOICES	RESPONSES	
Strongly agree	12.94%	11
Agree	70.59%	60
Disagree	11.76%	10
Strongly disagree	1.18%	1
Don't know	3.53%	3
TOTAL		85

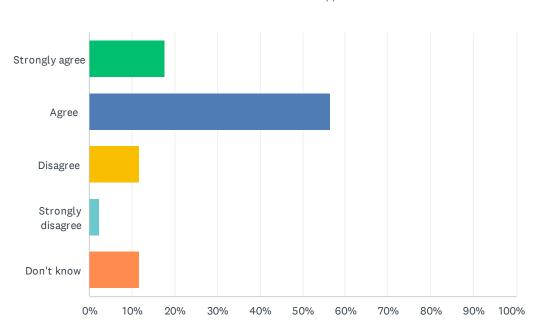
Q3 At school, I'm encouraged to do my best.



ANSWER CHOICES	RESPONSES	
Strongly agree	28.24%	24
Agree	58.82%	50
Disagree	10.59%	9
Strongly disagree	0.00%	0
Don't know	2.35%	2
TOTAL		85

Q4 I'm demonstrating growth in literacy.

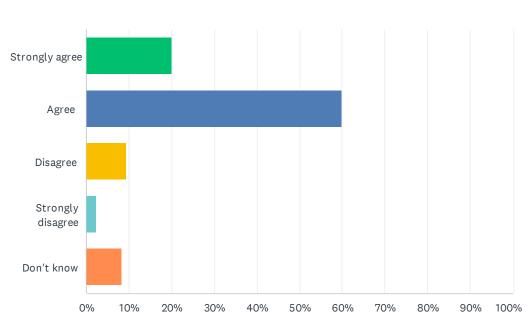




ANSWER CHOICES	RESPONSES	
Strongly agree	17.65%	15
Agree	56.47%	48
Disagree	11.76%	10
Strongly disagree	2.35%	2
Don't know	11.76%	10
TOTAL		85

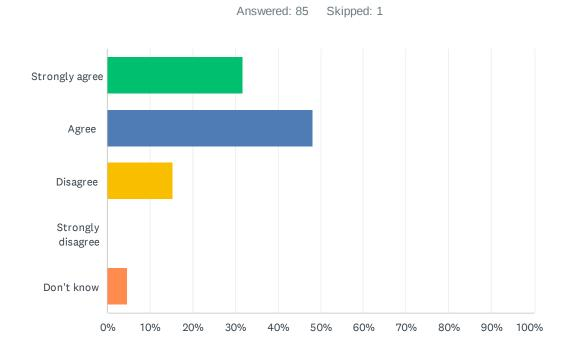
Q5 I'm demonstrating growth in numeracy.





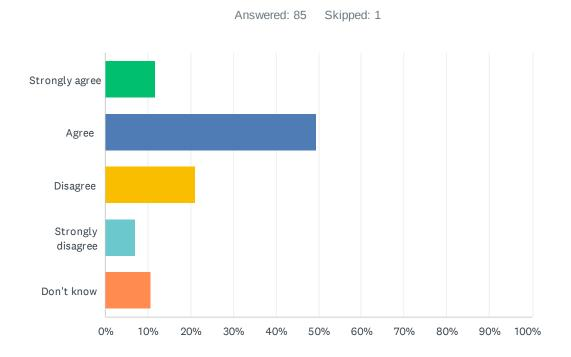
ANSWER CHOICES	RESPONSES	
Strongly agree	20.00%	17
Agree	60.00%	51
Disagree	9.41%	8
Strongly disagree	2.35%	2
Don't know	8.24%	7
TOTAL		85

Q6 I have an understanding of First Nations, Métis and Inuit culture and history.



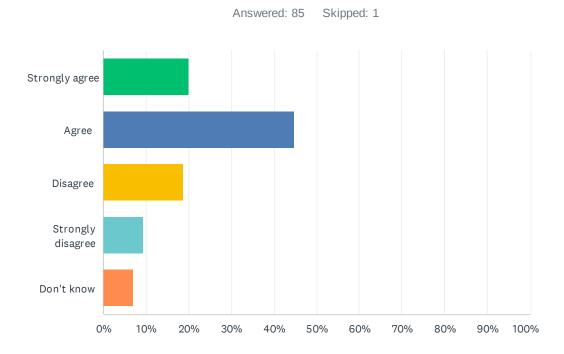
ANSWER CHOICES	RESPONSES	
Strongly agree	31.76%	27
Agree	48.24%	41
Disagree	15.29%	13
Strongly disagree	0.00%	0
Don't know	4.71%	4
TOTAL		85

Q7 I'm learning the knowledge, skills and attitudes necessary to be successful in life.



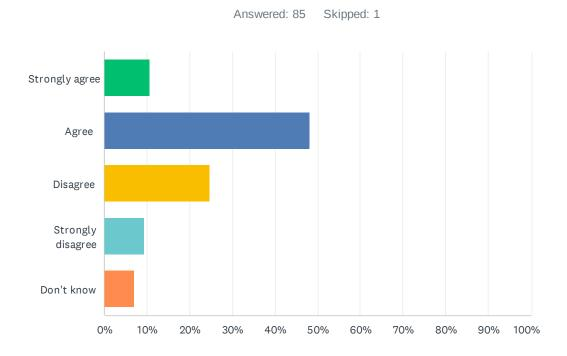
ANSWER CHOICES	RESPONSES	
Strongly agree	11.76%	10
Agree	49.41%	42
Disagree	21.18%	18
Strongly disagree	7.06%	6
Don't know	10.59%	9
TOTAL		85

Q8 I feel supported by my school as I prepare for life beyond high school.



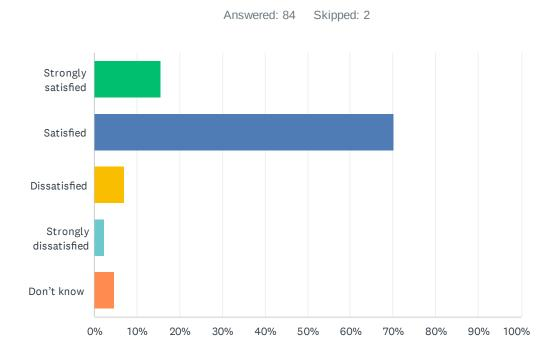
ANSWER CHOICES	RESPONSES	
Strongly agree	20.00%	17
Agree	44.71%	38
Disagree	18.82%	16
Strongly disagree	9.41%	8
Don't know	7.06%	6
TOTAL		85

Q9 I find my school work interesting and am engaged in my learning.



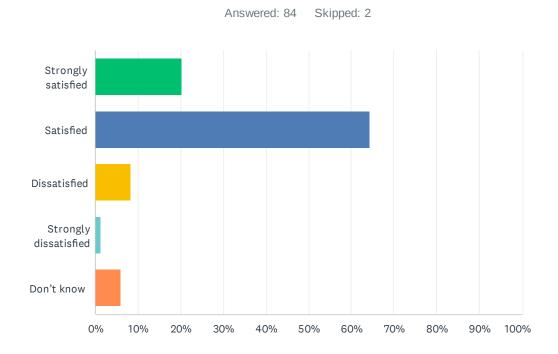
ANSWER CHOICES	RESPONSES	
Strongly agree	10.59%	9
Agree	48.24%	41
Disagree	24.71%	21
Strongly disagree	9.41%	8
Don't know	7.06%	6
TOTAL		85

Q10 How satisfied are you with the quality of education you're receiving at your school?



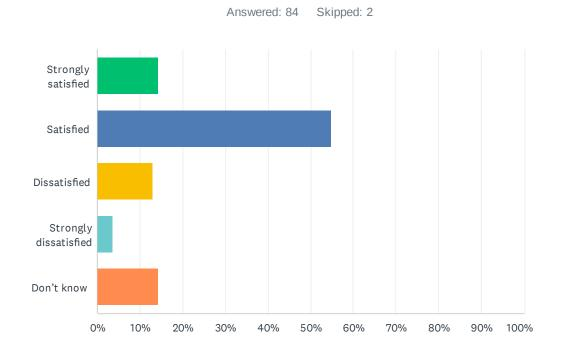
ANSWER CHOICES	RESPONSES	
Strongly satisfied	15.48%	13
Satisfied	70.24%	59
Dissatisfied	7.14%	6
Strongly dissatisfied	2.38%	2
Don't know	4.76%	4
TOTAL		84

Q11 How satisfied are you with the quality of teaching you're receiving?



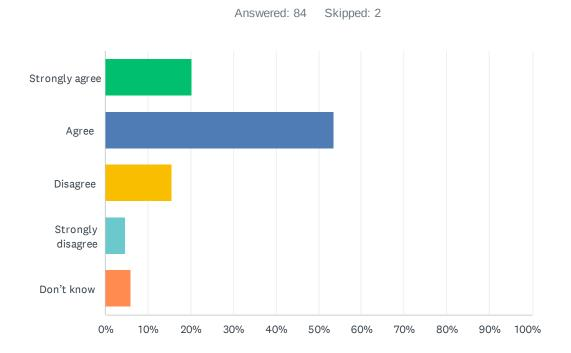
ANSWER CHOICES	RESPONSES	
Strongly satisfied	20.24%	17
Satisfied	64.29%	54
Dissatisfied	8.33%	7
Strongly dissatisfied	1.19%	1
Don't know	5.95%	5
TOTAL		84

Q12 How satisfied are you with the leadership at your school?



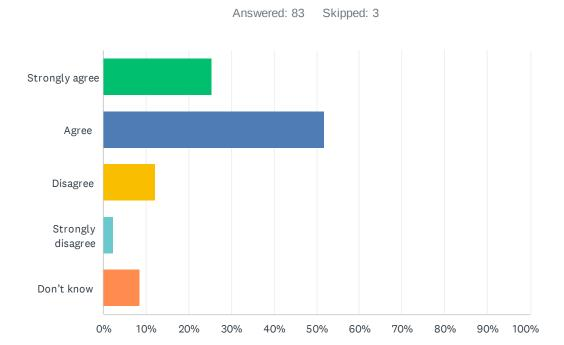
ANSWER CHOICES	RESPONSES	
Strongly satisfied	14.29%	12
Satisfied	54.76%	46
Dissatisfied	13.10%	11
Strongly dissatisfied	3.57%	3
Don't know	14.29%	12
TOTAL		84

Q13 My school encourages students to be responsible, respectful and engaged citizens.



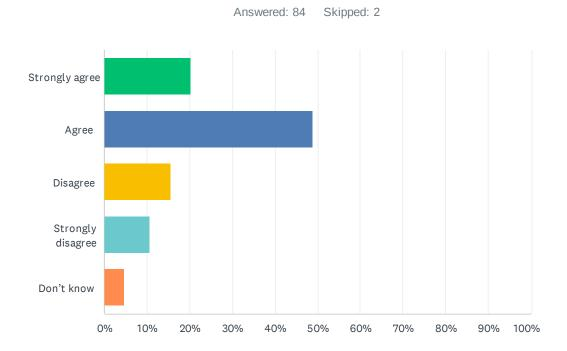
ANSWER CHOICES	RESPONSES	
Strongly agree	20.24%	17
Agree	53.57%	45
Disagree	15.48%	13
Strongly disagree	4.76%	4
Don't know	5.95%	5
TOTAL		84

Q14 The staff at my school care about me.



ANSWER CHOICES	RESPONSES	
Strongly agree	25.30%	21
Agree	51.81%	43
Disagree	12.05%	10
Strongly disagree	2.41%	2
Don't know	8.43%	7
TOTAL		83

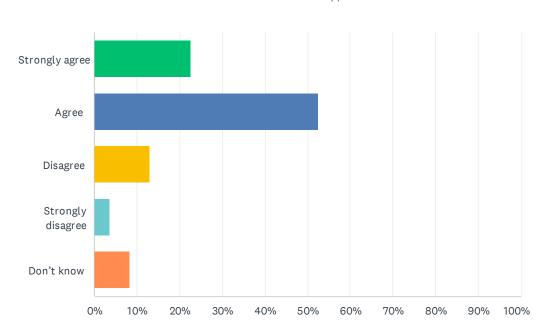
Q15 My school expects students to behave responsibly, and if not, they're dealt with fairly.



ANSWER CHOICES	RESPONSES	
Strongly agree	20.24%	17
Agree	48.81%	41
Disagree	15.48%	13
Strongly disagree	10.71%	9
Don't know	4.76%	4
TOTAL		84

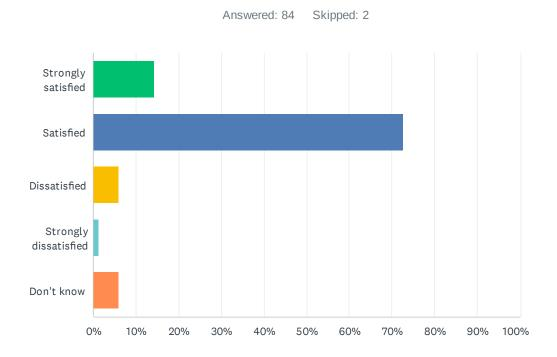
Q16 My school is safe.

Answered: 84 Skipped: 2



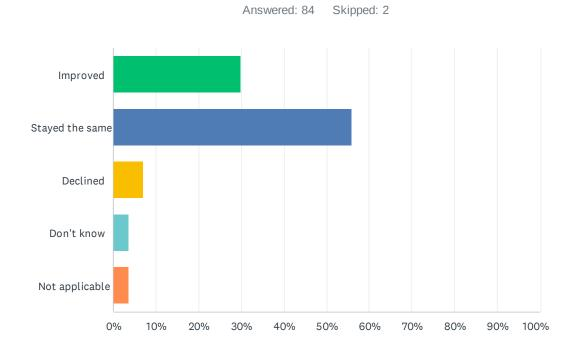
ANSWER CHOICES	RESPONSES	
Strongly agree	22.62%	19
Agree	52.38%	44
Disagree	13.10%	11
Strongly disagree	3.57%	3
Don't know	8.33%	7
TOTAL		84

Q17 How satisfied are you with the resources available to support your learning?



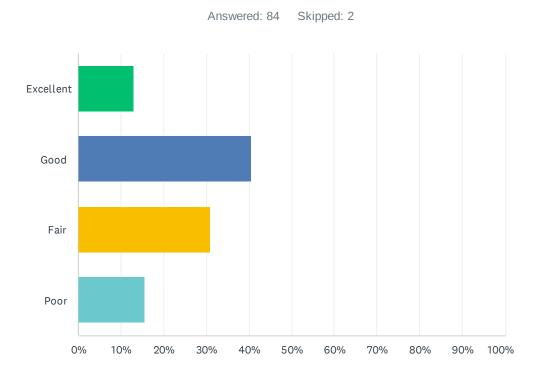
ANSWER CHOICES	RESPONSES	
Strongly satisfied	14.29%	12
Satisfied	72.62%	61
Dissatisfied	5.95%	5
Strongly dissatisfied	1.19%	1
Don't know	5.95%	5
TOTAL		84

Q18 In your opinion, has the quality of education you've experienced improved, stayed the same or declined in the past three years?



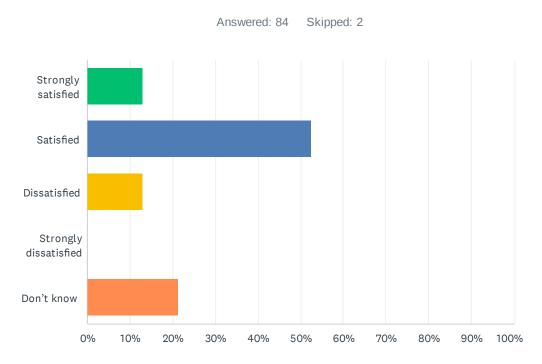
ANSWER CHOICES	RESPONSES	
Improved	29.76%	25
Stayed the same	55.95%	47
Declined	7.14%	6
Don't know	3.57%	3
Not applicable	3.57%	3
TOTAL		84

Q19 How do you rate the physical condition of your school?



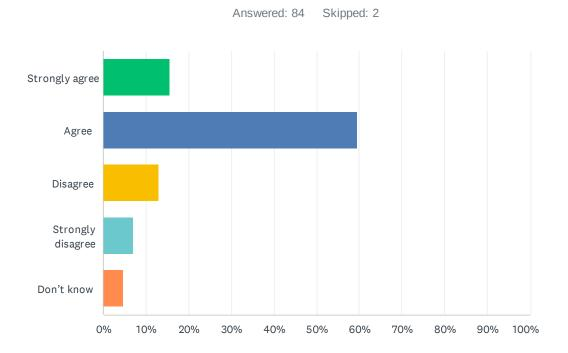
ANSWER CHOICES	RESPONSES	
Excellent	13.10%	11
Good	40.48%	34
Fair	30.95%	26
Poor	15.48%	13
TOTAL		84

Q20 How satisfied are you with the opportunities provided for your parents and caregivers to be involved in your education? Refer to the EIPS Parent Engagement overview for examples of involvement and engagement opportunities that help support student success.



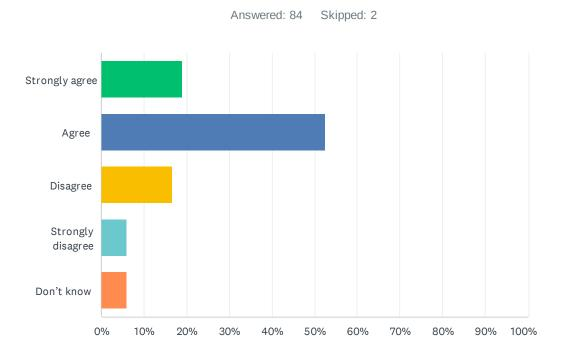
ANSWER CHOICES	RESPONSES	
Strongly satisfied	13.10%	11
Satisfied	52.38%	44
Dissatisfied	13.10%	11
Strongly dissatisfied	0.00%	0
Don't know	21.43%	18
TOTAL		84

Q21 Teachers keep me informed about my progress and achievement in my courses.



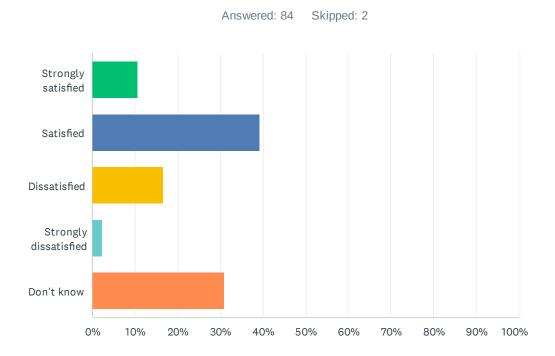
ANSWER CHOICES	RESPONSES	
Strongly agree	15.48%	13
Agree	59.52%	50
Disagree	13.10%	11
Strongly disagree	7.14%	6
Don't know	4.76%	4
TOTAL		84

Q22 I can openly and honestly communicate with teachers, staff and students at my school.



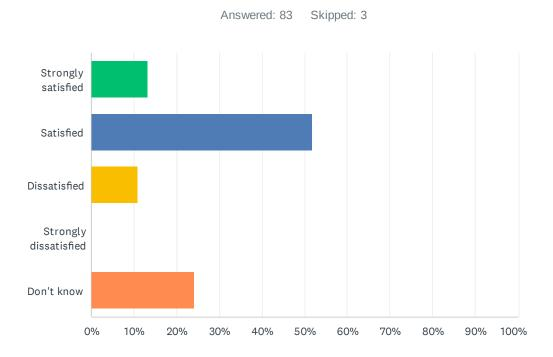
ANSWER CHOICES	RESPONSES	
Strongly agree	19.05%	16
Agree	52.38%	44
Disagree	16.67%	14
Strongly disagree	5.95%	5
Don't know	5.95%	5
TOTAL		84

Q23 How satisfied are you with the Division's commitment to engaging stakeholders—including students—about matters that affect decision-making and public education?



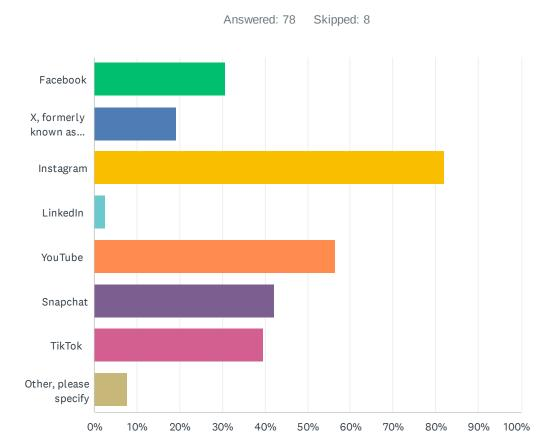
ANSWER CHOICES	RESPONSES	
Strongly satisfied	10.71%	9
Satisfied	39.29%	33
Dissatisfied	16.67%	14
Strongly dissatisfied	2.38%	2
Don't know	30.95%	26
TOTAL		84

Q24 How satisfied are you with the Division's commitment to advocating for public education?



ANSWER CHOICES	RESPONSES	
Strongly satisfied	13.25%	11
Satisfied	51.81%	43
Dissatisfied	10.84%	9
Strongly dissatisfied	0.00%	0
Don't know	24.10%	20
TOTAL		83

Q25 The Division and schools often share news and information on social media. Which of the following social media platforms do you use? Check all that apply.



ANSWER CHOICES	RESPONSES	
Facebook	30.77%	24
X, formerly known as Twitter	19.23%	15
Instagram	82.05%	64
LinkedIn	2.56%	2
YouTube	56.41%	44
Snapchat	42.31%	33
TikTok	39.74%	31
Other, please specify	7.69%	6
Total Respondents: 78		

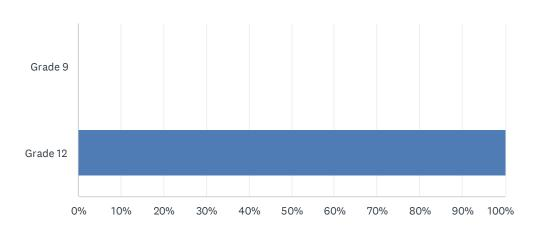
#	OTHER, PLEASE SPECIFY	DATE
1	iMessage	3/8/2024 1:57 PM
2	l'm	3/8/2024 1:54 PM

2023-24 EIPS Annual Feedback Survey: For Students

3	Don't know	3/8/2024 1:36 PM
4	tumblr	3/8/2024 1:36 PM
5	Cool	3/8/2024 1:31 PM
6	None	3/8/2024 11:26 AM

Q26 What grade are you currently in?





ANSWER CHOICES	RESPONSES	
Grade 9	0.00%	0
Grade 12	100.00%	83
TOTAL		83